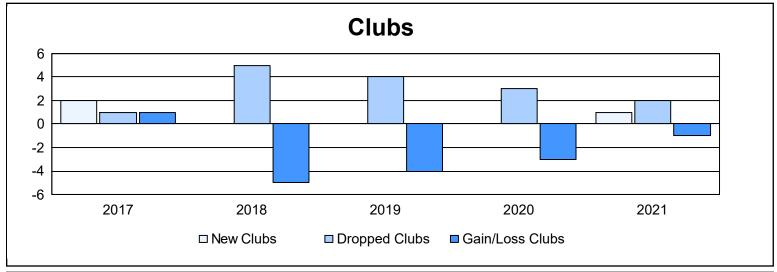
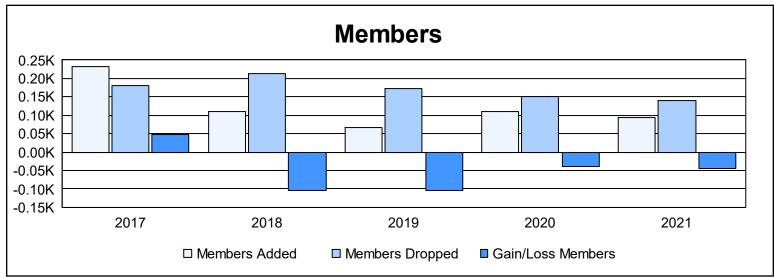
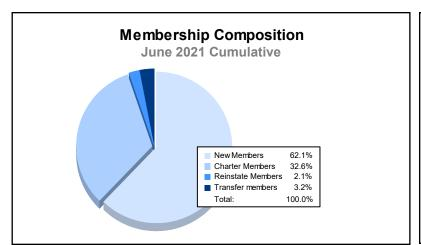
District 31 S

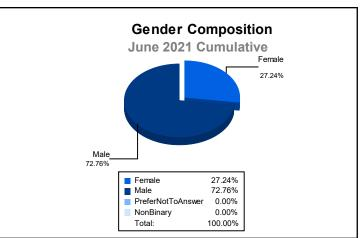
As of June 2021 Cumulative

Year	New Clubs	Dropped Clubs	Gain/ Loss Clubs	New Members	Charter Members	Reinstate Members	Transfer Members	Total Member Added	Total Members Dropped	Gain/ Loss Members
2016-2017	2	1	1	119	76	8	28	231	182	49
2017-2018	0	5	-5	96	2	4	7	109	212	-103
2018-2019	0	4	-4	52	2	3	10	67	172	-105
2019-2020	0	3	-3	79	14	9	9	111	150	-39
2020-2021	1	2	-1	59	31	2	3	95	140	-45
Average	1	3	-2	81	25	5	11	123	171	-49









MBR0065 Page 2 of 2 11/15/2021 2:33:29AM